

YEAR 7 TRANSITION BOOKLET 2020 - 2021

ACHIEVING INDIVIDUAL EXCELLENCE IN A CARING COMMUNITY



Welcome to Haydon School

This booklet will help you get to know Haydon School and some of the staff that work here.

This booklet will tell you about:

- The seven buildings in Haydon
- Important places to know
- Room Numbers
- Staff you will be seeing around the School
- What you need to remember
- Answers to some of your questions



Seven Buildings

Haydon School is made up of seven different building





SCHOOL

ST NICK'S








ST NICKS

St Nick's Building has important places in it:

Reception, Staff Room, Head Teachers Office, Admin/Finance office and the Medical Room.

Ground Floor: Maths numbers 30-39 First Floor: Maths and Science 40-49 Second Floor: Science 50-59








ROOM



WOODS BUILDING

Ground Floor: Technology - D&T, Wood, Graphics, Resistant Materials -(T1-T7) First Floor: Technology – Food Technology – (T10-T11) Science – (SC3 and SC4) Second Floor: Art – (A21-A25)





TECHNOLOGY CLASSROOM








DOBSON BUILDING

Ground Floor: History, Geography and RE – (70-79) **First Floor:** Geography and IT (80 – 89) and the IT Office



DOBSON CORRIDOR





DOBSON BUILDING / THE QUAD



ST MARY'S BUILDING

Ground Floor: Learning Support (Rooms 6, 7 and 8), Library, the Canteen, St Marys Hall (Assembly Hall)

First Floor: The Link, Student Support, Open Learning Centre and Reflection Room

Media (10, 12 and 13) Drama (11 and 11A)

Second Floor: English (20-28) Music (M1, M2 and M3)



ST MARY'S ENTRANCE





LEARNING SUPPORT







HALL



LANGUAGES BUILDING

Ground Floor:

Language Classrooms (LO1 – LO6) Audio Lab – (computer room L00) Back on Track Room

First Floor:

Language Classrooms (LO7- L11) Audio Lab – (Computer Room L13)





LANGUAGES CLASSROOM



THE AUDIO LAB



SOCIAL SCIENCES

Ground Floor: Sociology/Business – S01- S05 **First Floor:** Sociology/ Psychology (S06- S14)



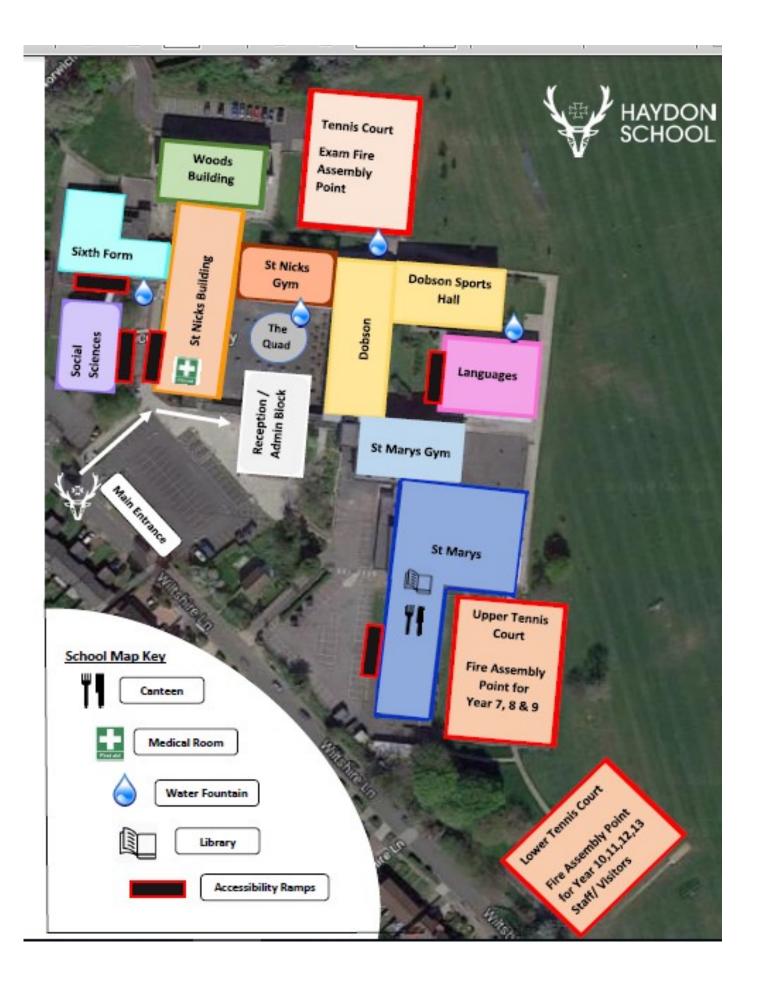
SOCIAL SCIENCES BUILDING

6TH FORM

This is the 6th form building, but you would not need to go in to the main 6th form area as you are only in year 7.



Building	Rooms	Subjects/ Areas	Other
Reception / Admin Block	Ground Floor : Reception /Head teachers office / Reprographics / Finance Office /Staff Room		
St Mary's Building	Ground Floor : Canteen / Learning Support / Library / St Marys Main Hall / Drama Studio/ Rooms 3-9 / SENCO First Floor: Year 7 and Year 11 office /Link unit/Reflection Room/Open Learning Centre/Media Second Floor : Rooms 20 – 28 (English)/ Rooms M1, M2, M3 (Music) St Mary's gym is situated on the Link corridor between Dobson and St Mary's	Drama Music Media English Canteen	Lift Access Available
Woods Building	Ground Floor : T1 -T7 First Floor : T10 -11 / SC3, SC4 Second Floor – Art Rooms - A21 – A23	Science Art Design	Lift Access Available
Sixth Form	Ground Floor : Coffee Shop / Study Room / Common Room /Sixth form office Year 13 First Floor: Sixth Form Year 12 office /Year 8 office	Sixth Form	Access Available
St Nick's Building	Ground Floor : St Nicks Dining Hall / Maths Corridor Rooms 30 – 37 / Room T1 , T2 First Floor: Rooms 40 -49 – Year 10 Second Floor: Rooms 50 -59 – Year 9	Maths Science	Medical Room on Ground Floor Access Available
Social Sciences	Ground Floor : Rooms S01 – S04 First Floor: Rooms S05 – S07 Second Floor: S10 - S14	Social Sciences	Stair Access
Dobson	Ground Floor : Humanities corridor –Rooms 70-79 / Girls Changing Room / PE teaching rooms (Weights rooms WR 1 and WR2) Dobson Gym First Floor: Rooms 83 -89/ Network office	Humanities PE ICT	Lift Access Available
Languages	Ground Floor - Rooms 101-106		



STAFF

There are a lot of staff at Haydon. You will meet your Form Tutor but here are a few people you will soon get to know.

Mr Jones - Headteacher	Mrs Hitchman –	Mr Baglan - Deputy Year
Office—St Nick's	Year Leader	Leader
Mrs Evans -SENDCO	Ms Casey – Key Worker/	Miss Kelly - Medical Officer
Office—Room 8 St Mary's	Office -Room 8 St Mary's	



SAFEGUARDING TEAM



MRS WALL OFFICE IN LIBRARY

Designated Safeguarding Lead



MISS MCCARTHY

OFFICE IN LIBRARY

Deputy Designated Safeguarding Lead



MR KIDD OFFICE ST NICKS FIRST FLOOR



MS WILDING OFFICE BEHIND RECEPTION



MR JONES HEADTEACHER'S OFFICE



MRS MARTIN OFFICE IN THE SIXTH FORM

Should any student, staff or visitor have any concerns or disclosures that they wish to make in regards to safeguarding, please speak to any member of the safeguarding team.

The Daily Routine



What time does the Form time start? 8.40am

What time does the first lesson start? 9.00am

What time should I make sure I arrive at school? Try to be here by 8.20

> What time does school day end? 2.50pm

> > How long are lessons? Lessons are 1 hour each

How should I travel to school?

We would like you to walk or cycle if you can , please avoid being dropped off by car and if you do need to—please ensure you are dropped off at the end of Norwich Road or Wiltshire Lane

I am worried I might be late to school , what shall I do?

Over the holidays, practise the route to school, give your self plenty of time, use the TFL website if you are travelling on public transport to check the quickest route. Ensure you set your alarm and give your self plenty of time to get ready and have a good breakfast. We expect all students to be on time so give yourself extra time in case there is traffic or delays.

What breaks do we get?

Students get a 20 minute break between 11-00 and 11-20 and Lunch is a 30 minute break between 12-20 and 12-30

What do I need for school?

Bag, Pens, Pencils, Ruler, Calculator, Correct School Uniform

Our Expectations



We expect you to move around school in a calm, orderly manner, walking on the left.

We expect you to be considerate of other students and staff , please keep noise to a minimum as lessons may be on during your lunch break

We expect you to stay within your designated play area and eat in then canteen and within the designated zones

We expect you to have your mobile phone placed on silent and this must remain in your school bag from when you arrive at the school gate and should only be switched on again once you leave the school gate. If you have n emergency that you need to call your parent or guardian please let a staff member know .

Haydon Values

At Haydon we encourage all students and staff to embody our core values in everything they do ,staff will reward those students who follow these core values.





Attendance

This is Simon. He is in Year 7 and has 90% attendance.

Is that good? What does this mean?

Simon thinks this is pretty good, so do his parents. Are they right?

90% attendance = ½ day missed every week!!

1 school year at 90% attendance = 4 whole weeks of lessons MISSED!!!

90% attendance over 5 years of secondary school = ½ a school year missed!

Students who have attendance of **95%** or above achieve the highest grades or levels.

Students who have an attendance of less than **80%** fail to achieve their target grade or level.

What would you say to Simon as to why he should improve his attendance ?



Independent Learning

At Haydon School, it is really important that you enjoy your learning and you make the most of it. A big part of this is taking responsibility for your own learning and discovering how you learn best.

Stretch yourself:

Some tasks will be more difficult than others but don't always pick the easy stuff. Try to complete the more difficult tasks in order to stretch yourself.

If there are some tasks you don't understand, wait a while:

It might be that you've not covered that in class yet and you just need to hold on until you understand it. Look over your notes or in the text book before asking for help.

Ask for help:

If there's something you REALLY don't understand, ask your learning partner or another member of your class for help. If they don't understand either, speak to your teacher.

Look at the comments your Teacher has made in your book:

When your book has been marked carefully go over the notes your teacher has written and make sure you make the suggested improvements in your next piece of work.



Transition Work

Transition work will be uploaded onto our school website.



Home Work—Do's / Don'ts

Do check your homework on **SHOW MY HOMEWORK** as soon as you are able to.

Do your homework on the day it is set and do some every day

Do ask your teacher or Learning Support if you do not understand what you need to do.

Do ask your parents to write a note to your teacher if you have had a problem with doing your homework.

Don't copy your homework from friends/the internet.

Don't spend hours on a piece of homework. Spend approximately 30-40 minutes on a piece of homework

Don't forget to bring it into school!



Uniform

Have a look at our website under the Parents Tab—(School Uniform)

Our new Uniform Supplier is 'Beats School Uniform' https://beatschooluniforms.co.uk/schools/haydon_school

Main School Uniform

Navy blazer with school Conventional black trousers Black skirt, with one inverted front pleat White shirt with collar School tie – in Year Colour School 'V' neck jumper with school emblem – not compulsory, but no alternatives permitted Religious headscarves – black, navy blue or white Black, grey or white socks Natural or black tights – no patterns allowed Black leather shoes Lanyard and ID badge – available from the school Outdoor coats / jackets – if worn, must be sensible and free from logos – they must not be worn inside the school building

THE FOLLOWING ITEMS ARE NOT PERMITTED

Polo shirts Trainers or boots Jeans, leggings and trousers with obvious zips or buttons Skirts which are too tight and / or short and those with slits Hoodies – these are banned from school and will be confiscated Cardigans or jumpers, other than the school 'V' neck jumper Only one pair of studs is allowed PLEASE NOTE: Students may be sent home if they are not dressed in acceptable school uniform



Worried? Don't Panic

1. I am worried that I won't have time to do all of my homework.

Get into a regular routine of doing your homework , for example between 6:30 and 8:00pm , find a quiet place to study, if you are finding its taking too long to do your homework ,talk to your teacher and they can help.

2. What will I do if I get lost?

You will be given a map of the school and you will be with your whole class for most of your lessons and/or you can ask any students or staff for directions and they will be happy to help.

3. I am worried about remembering everything I need?

Make yourself a checklist and pack your bag the night before and check your timetable. Bring a small notebook into school and then you can write down what you need to bring in the next day.

4. How will I make new friends? I want to be with my friends from primary school?

You will be able to meet your old friends at lunchtimes but you will make new friends in your form.

5. What if I have no-one to talk to if I am worried or upset?

You can talk to your Form Tutor, Year Office or Learning Support if you are upset or worried.

More FAQs can be found on our website—on our Year 7 transition page. Alternatively please feel free to email us or ask your questions on our Twitter or Facebook page.



Letter to your Form Tutor

If you would like to you can write a letter to your new Form Tutor telling them a bit about yourself. Tell them about your hobbies, your favourite subjects and any activities you have particularly enjoyed during your years in primary school. You could also include information about what subjects you are good at and which skills you are looking forward to improving.

You should take care to produce your best writing:

Dear Form Tutor,

				and the second	
		• • • • • • • • • • • • • • • • • • • •	••••		
				••••••	 .\
			•••••	·····/··	
	••••••				
•••••					
			<u> </u>		
				·····	 ·····/
From				×	- V

We look forward to seeing you in September

WWW.HAYDONSCHOOL.COM